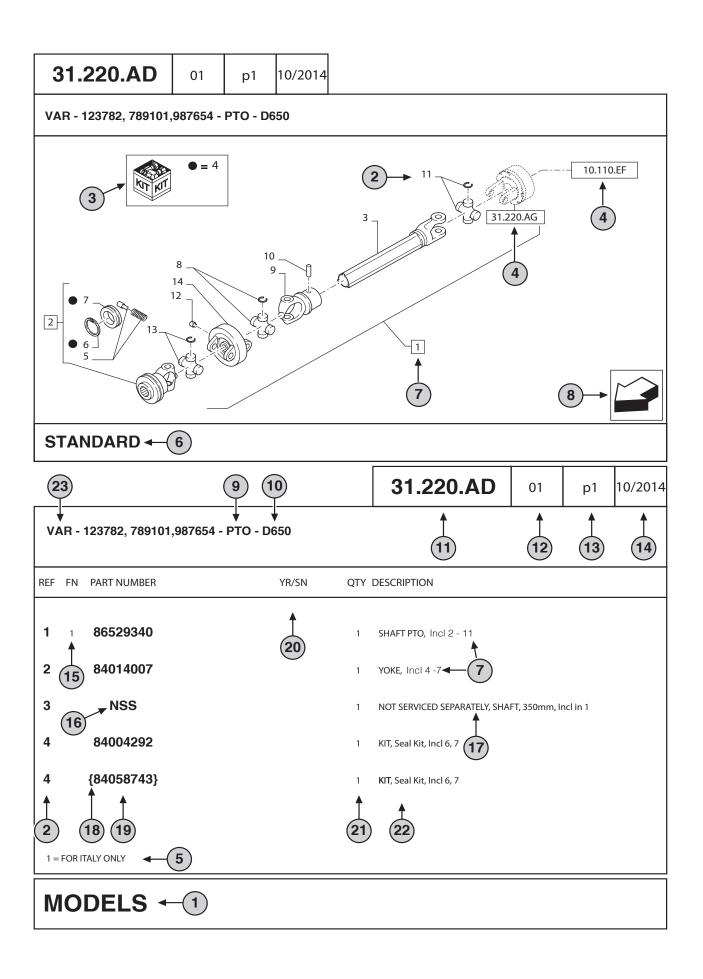
All rights reserved by **CNHi**.

The information contained in this catalogue is intended to be of a general nature only. **CNHi.** may at any time and from time to time, for technical or other necessary reasons, modify any of the details or specifications of the product described in this catalogue.

To be sure of getting accurate, detailed and up-to-date information, an intending buyer should consult his nearest **CNHi.** dealer or distributor.

Single item numeration method used in this catalogue may not be used without written consent from CNHi.



- 1 Model Number and Model Description
- 2 Reference Figure call-out of the part number.
- **3** Parts supplied in repair kits per symbol reference.

Part illustrated on the **Page** or in the **Figure** indicated, or calls for **Variations** or **Details**.Indicates components shown in detail elsewhere in the catalogue under the figure number shown.

5 Footnote references

31.220.AD

6 Figure notes

4

- 7 1 2 Includes item(s) (See Description within partlist).
- 8 Orientation. (Arrow indicates front of the machine).
- 9 Figure description.



- **10** General information of the figure.
- 11 Figure title number that aligns with the SRT. Standard Repair Time.
- 12 Sequence code within the assembly.
- **13** Page number within the sequence code.
- **14 Date** of printing or updating of page (month-year).
- **15 Note** Relating to the Part Number. There is a key to symbols and abbreviations at the bottom of the text page.
- 16 Non-serviced parts.
- 17 Further description of the part to help confirm identification.
- **18** Not available as service part.
- 19 Part Number.
- 20 To be defined.
- 21 Total Quantity of the Part referred to in the page. The quantity can be replaced by the following indications: AR = quantity as requested.
- 22 Part Description.
- 23 Variant Codes

| | | TABLE OF CONTENTS |
|-----------|----|---|
| 05.100.03 | | FILTER & CAPACITIES, TC29D |
| 05.100.03 | 01 | FILTER & CAPACITIES, TC33D |
| 06A01 | | CYLINDER BLOCK |
| 06B01 | | CAMSHAFT |
| 06C01 | | CYLINDER HEAD |
| 06D01 | | CRANKSHAFT & PISTONS |
| 06E01 | | TIMING GEAR CASE |
| 06F01 | | OIL PUMP, WATER PUMP, ALTERNATOR |
| 06G01 | | MUFFLER |
| 06H01 | | ENGINE GASKET KIT |
| 06H02 | | ENGINE GASKET KIT |
| 09A01 | | FUEL TANK & RELATED PARTS |
| 09B01 | | AIR CLEANER, USED ON & BSN 23102 |
| 09B01 | А | AIR CLEANER, USED ON & ASN 23103 |
| 09C01 | | THROTTLE CONTROLS, HAND |
| 09C02 | | THROTTLE CONTROLS - FOOT |
| 09D01 | | INJECTION PUMP & LINES |
| 09E01 | | INJECTION PUMP |
| 09F01 | | FUEL INJECTOR ASSY. |
| 07A02 | | CLUTCH & CLUTCH CASE, W/HST |
| 07C02 | | FRONT TRANSMISSION CASE & SHIFTER, W/HST |
| 07D02 | | GEARS, FRONT TRANSMISSION, W/HST |
| 07E01 | | REAR TRANSMISSION CASE & SHIFTER |
| 07F02 | | REAR TRANSMISSION GEARS, W/HST |
| 07G01 | | AERATION PARTS |
| 07H01 | | PTO GEARS |
| 07101 | | MID PTO KIT 9 X 3 |
| 07J01 | | HST ASSEMBLY |
| 07J02 | | HST CONTROLS & CRUISE CONTROL |
| 07K01 | | CONTROL LEVERS, TRANSMISSION RANGE, REAR PTO, MID PTO & FWD |
| 07L01 | | STEP PLATE |
| 07M01 | | PEDALS & BRAKE LOCK (HST & 9 X 3) |
| 07N01 | | KITS, RIGHT SIDE & LEFT SIDE STEP |
| 07P01 | | FLOOR MATS |

| | TABLE OF CONTENTS |
|--------|--|
| 08A01 | RADIATOR |
| 04A01 | BRAKE & WHEEL SHAFT CASE |
| 04B01 | DIFFERENTIAL & DIFFERENTIAL LOCK LINKAGE |
| 02A01 | PARKING BRAKE |
| 11A01 | ELECTRICAL SYSTEM - RIGHT HAND SIDE |
| 11A02 | ELECTRICAL SYSTEM - LEFT HAND SIDE |
| 11A03 | RELAY, DIODE & FUSE LOCATIONS |
| 11A04 | LIGHTS, DELUXE |
| 11A07 | SWITCHES, DASHBOARD |
| 11B01 | BATTERY |
| 11C01 | ALTERNATOR ASSY. |
| 11D01 | STARTING MOTOR |
| 03A02 | FRONT AXLE, W/FWD |
| 03A03 | FRONT AXLE, SUPER STEER OR WITH SENSITRACK |
| 03B01 | FRONT AXLE, DIFFERENTIAL & SENSITRACK CLUTCH, W/SUPER STEER |
| 03C01 | FRONT DIFFERENTIAL GEARS, W/FWD OR W/SUPER STEER |
| 03D01 | FINAL REDUCTION GEARS, W/FWD |
| 03F01 | STEERING COLUMN, TILT |
| 03F01A | STEERING COLUMN, TILT - 86403100 & 87329101 USED ON & ABOVE SN G037307 |
| 03F03 | POWER STEERING CONTROL BOX & PIPING |
| 03G01 | POWER STEERING CONTROL MOTOR |
| 03H01 | POWER STEERING PUMP |
| 03102 | POWER STEERING CYLINDER ASSY., W/FWD |
| 03103 | POWER STEERING CYLINDER ASSY., W/SUPER STEER |
| 05A01 | HYDRAULIC LIFT COVER & ARMS |
| 05B01 | LIFT COVER CYLINDER HEAD ASSY. |
| 05D01 | CONTROL VALVE, QUADRANT & LINKAGE L/DRAFT CONTROL |
| 05E01 | SINGLE SPOOL REAR, REMOTE CONTROL VALVE KIT, #1 |
| 05E02 | SINGLE SPOOL REAR, REMOTE CONTROL VALVE KIT, #2 |
| 05F01 | HYDRAULIC PUMP & PIPING |
| 05F02 | HYDRAULIC PIPING W/HST |
| 05G01 | HPL CONTROL VALVE - SBA340015140 |
| 05G02 | HPL CONTROL VALVE - SBA340016350 |
| 05G03 | HPL CONTROLS |
| | |

| 05H01 | | TWO-SPOOL REMOTE CONTROL VALVE & PIPING KIT, PRINCE VALVE #HC-V-AB10 & #HC-V-AE35 |
|-------|---|---|
| 05H02 | | TWO-SPOOL REMOTE CONTROL VALVE ASSEMBLY, PRINCE VALVE #HC-V-AB10 & #HC-V-AE35 |
| 05J01 | | THREE-POINT HITCH ASSY., STD. & PTO SHIELD USED ON & BSN G021526 |
| 05J01 | A | THREE-POINT HITCH ASSY., STD. & PTO SHIELD, USED ON & ASN G021527 |
| 05J02 | | DELUXE THREE-POINT HITCH - USED ON & BSN G021298 & BETWEEN SN G021452 & G023194 |
| 05J02 | А | DELUXE THREE-POINT HITCH - BETWEEN SN G021299 & G021451 & ON & ASN G023195 |
| 05K02 | | DELUXE DRAWBAR ASSEMBLY |
| 05L01 | | DRAWBAR KITS |
| 05M01 | | MANIFOLD DIVERTER BLOCK - SBA340015500 |
| 05M01 | А | MANIFOLD DIVERTER BLOCK - SBA340016660 |
| 10A01 | | HYDRAULIC PUMP ASSY. & POWER STEERING |
| 14A01 | | FENDERS, L.H. & RELATED PARTS |
| 14A02 | | FENDERS, R.H. & RELATED PARTS |
| 14B01 | | HOOD AND RELATED PARTS |
| 14C01 | | RIGID ROLL BAR & RELATED PARTS |
| 14C02 | | FOLDABLE ROLL BAR & RELATED PARTS |
| 14D01 | | WORKLIGHTS |
| 14E01 | | ECONOMY TOOL BOX KIT & SMV |
| 01A01 | | FRONT & REAR WHEELS |
| 01A02 | | FRONT END WEIGHTS |
| 01A03 | | REAR WHEEL WEIGHTS, 105 LBS., AG ONLY |
| 01A04 | | REAR WHEEL WEIGHTS, 75 LBS., R4 |
| 12A01 | | INSTRUMENT PANEL |
| 12B01 | | DASHBOARD AND REAR HOOD |
| 16A01 | | DECALS, OPERATING |
| 16A02 | | DECALS, IDENTIFICATION |
| 16A03 | | DECALS, WARNING |
| 16A04 | | KIT, FRENCH DECAL - 87573708 |
| 13A01 | | SEAT |
| 13A02 | | SEAT, ON & ASN G014240 |
| 17A01 | | PAINT |
| 17A02 | | ACCESSORIES |
| 17A03 | | RECOMMENDED DEALER STOCKING LIST FOR EVERY 5 TRACTORS |
| | | |

SECTION INDEX

GENERAL

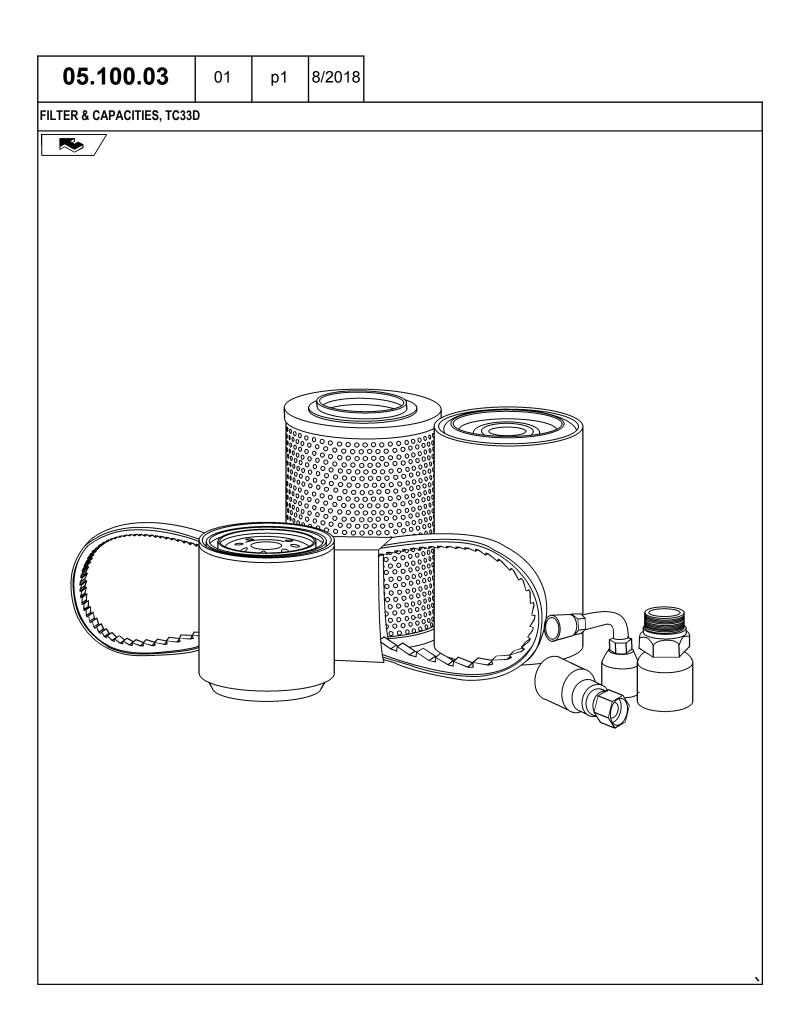
 05.100.03
 FILTER & CAPACITIES, TC29D

 05.100.03
 01
 FILTER & CAPACITIES, TC33D

| 05.100.03 | | <u>n1</u> | 8/2018 | |
|---------------------------|---|-----------|--------|--|
| 05.100.03 | | p1 | 0/2010 | |
| FILTER & CAPACITIES, TC29 |) | | | |
| | | | | |

| | | | | 05.100.03 | | р1 | 8/2018 | | |
|----------|------------------|-------|--|--|-------------|----------|------------|--|--|
| LTER & C | APACITIES, TC29D | | | | | | | | |
| REF FN | PART NUMBER | YR/SN | QTY DES | CRIPTION | | | | | |
| * | CNH XHD COOLANT | | ANT | IFREEZE Coolant, 1.06-Gal (| (4.L) | | | | |
| 1 | 84475542 | | 1 ENC | GINE OIL FILTER | | | | | |
| * | M-GOLD SAE15W40 | | OIL Engine Crankcase, W/Filter, 4.2-QT (4L) | | | | | | |
| 2 | 87682998 | | 1 AIR FILTER | | | | | | |
| 3 | 87300180 | | 1 AIR FILTER | | | | | | |
| 4 | 87300043 | | 1 HYDRAULIC OIL FILTER Spin On | | | | | | |
| 5 | SBA340501030 | | 1 FILTER Hydrostat | | | | | | |
| * | MULTI G 134 | | OIL Hydraulic, Rear Axle & Transmission, HST, 8.8-Gal (33.3L) | | | | | | |
| 6 | SBA360720130 | | 1 ELEMENT Fuel, Cartridge | | | | | | |
| * | MULTI G 134 | | OIL Front Axle, Hubs and Differential Each-FWD Only, Front Axle Hub, Each 0.85-QT (0.8L) | | | | | | |
| * | MULTI G 134 | | | Front Axle, Hubs and Differer erential Case, 1.5-QT (1.4L) | ntial Each- | FWD Only | y , | | |
| * | MULTI G 134 | | OIL | Power Steering, 1.7-QT (1.6L | _) | | | | |
| | | | | | | | | | |

TC29D-3 CYL COMPACT TRACTOR DELUXE



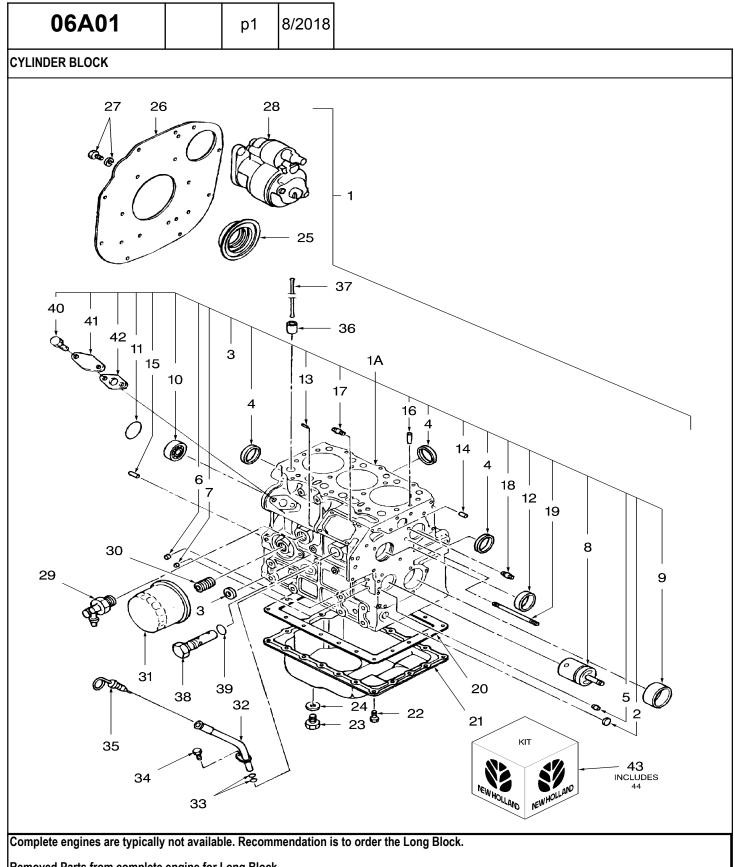
| | | | | 05.100.03 | 01 | p1 | 8/2018 | | |
|----------|------------------|---|--|--|--------------|----------|--------|--|--|
| LTER & C | APACITIES, TC33D | | | | I | | | | |
| REF FN | PART NUMBER | YR/SN | QTY DES | CRIPTION | | | | | |
| * | CNH XHD COOLANT | | AN | TIFREEZE Coolant, 1.06-Gal | (4.0L) | | | | |
| 1 | 84475542 | | 1 EN(| GINE OIL FILTER | | | | | |
| * | M-GOLD SAE15W40 | | OIL Engine Crankcase, W/Filter, 4.2-QT (4L) | | | | | | |
| 2 | 87682998 | | 1 AIR FILTER | | | | | | |
| 3 | 87300180 | | 1 AIR FILTER | | | | | | |
| 4 | 87300043 | | 1 HYDRAULIC OIL FILTER Spin On | | | | | | |
| 5 | SBA340501030 | 1 FILTER Hydrostat | | | | | | | |
| * | MULTI G 134 | | OIL Hydraulic, Rear Axle & Transmission, 8.8-Gal (33.3L) | | | | | | |
| 6 | SBA360720130 | | | MENT Fuel, Cartridge | - | , | , | | |
| * | MULTI G 134 | OIL Front Axle, Hubs and Differential Each-FWD Only, Front Axle, Each Hub, 0.85-QT (0.8L) | | | | | | | |
| * | MULTI G 134 | | OIL | Front Axle, Hubs and Differe erential Case, 1.5-QT (1.4L) | ential Each- | FWD Only | /, | | |
| * | MULTI G 134 | | | Power Steering, 1.7-QT (1.6 | L) | | | | |
| | | | | | | | | | |

TC33D-3 CYL COMPACT TRACTOR DELUXE

SECTION INDEX

ENGINE

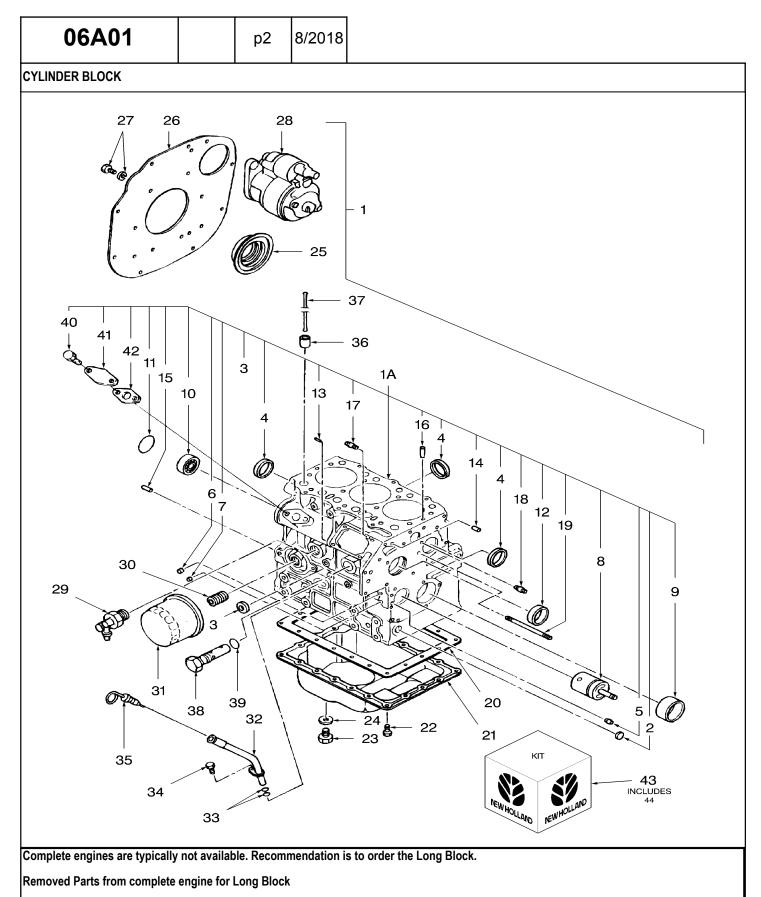
| 06A01 | CYLINDER BLOCK |
|-------|----------------------------------|
| 06B01 | CAMSHAFT |
| 06C01 | CYLINDER HEAD |
| 06D01 | CRANKSHAFT & PISTONS |
| 06E01 | TIMING GEAR CASE |
| 06F01 | OIL PUMP, WATER PUMP, ALTERNATOR |
| 06G01 | MUFFLER |
| 06H01 | ENGINE GASKET KIT |
| 06H02 | ENGINE GASKET KIT |



Removed Parts from complete engine for Long Block

Flywheel Damper Disk Starter

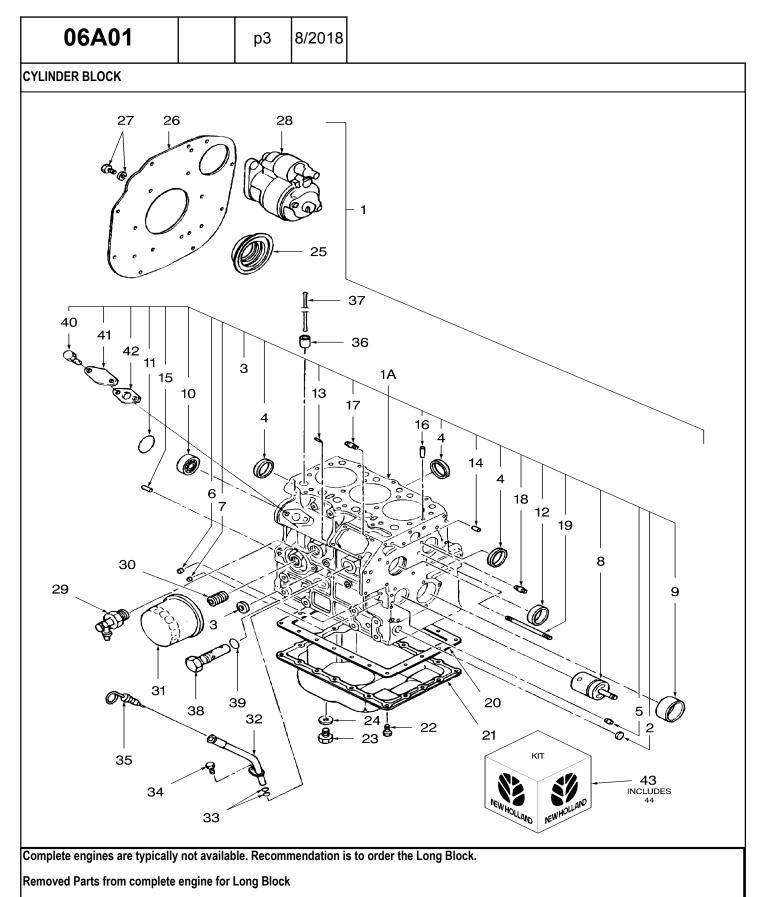
| | | | | 06A01 | p1 | 8/201 |
|-------------|-------------------------------|-------------------------|---------------|---|----------------------------|-----------|
| LINDER | BLOCK | | | | | |
| REF FN | PART NUMBER | YR/SN | QTY DE | SCRIPTION | | |
| 1 1 | SBA110006890 | | 1 SH | ORT ENGINE Block, Short, TC25 | , TC25D, TC29, | TC29D |
| 1 | SBA110006890R | | | MAN-SHORT ENGINE Block, Sh 29D | ort, TC25, TC25 | D, TC29, |
| 1 | SBA110006890C | | 1 CC | RE-SHORT ENGINE Return Nun | nber | |
| 1 1 | SBA110006900 | | 1 SH | ORT ENGINE Block, Short, TC33 | , TC33D | |
| 1 | SBA137941 | | | SIC ENGINE TC25, TC25D Inclue u 42 | des: Ref. 1A thru | u 27, 29 |
| 1 | SBA137943 | | | SIC ENGINE TC29, TC29D Inclue | des: Ref. 1A thru | u 27, 28 |
| 1 | SBA137943ER | | | MAN-BASIC ENGINE TC29 (9/98 Cylinder | 8), TC29D Delux | e (9/98), |
| 1 | SBA137943EPAC | | | RE-EPA ENGINE Return Numbe | r | |
| 1 | SBA137943R | | 1 RE | MAN-REPLACEMENT EN TC29 98), All 3 Cylinder | |)eluxe |
| 1 | SBA137943C | | 1 CC | RE-REPLACEMENT ENG Return | n Number | |
| 1 | SBA139141 | | 1 EN | IGINE TC33, TC33D Includes: Re | f. 1A thru 27, 29 | thru 42 |
| 1 | SBA139141ER | | | MAN-REPLACEMENT EN TC33 luxe, Both 3 Cylinder, Tier 1 (9/98) | | D Compa |
| 1 | SBA139141EPAC | | 1 CC | RE-EPA ENGINE Return Numbe | r | |
| 1 | SBA139141R | | | MAN-REPLACEMENT EN TC33 luxe, Both 3 Cylinder, Tier 1 (9/98) | | D Compa |
| 1 | SBA139141C | | 1 CC | RE-REPLACEMENT ENG Return | n Number | |
| 1A | SBA110103081 | | 1 SH TC | ORT ENGINE 3 Cylinders Block, I 29D, Includes: Ref. 2 thru 19 & 40 | Bare, TC25, TC2 thru 42 | 25D, TC2 |
| 1A | SBA110103092 | | 1 SH | IORT ENGINE Block, Bare, TC33 u 19 & 40 thru 42 | | |
| Incl | udes: Cylinder Block, Cranksh | aft Assy., Camshaft Ass | sy., & Piston | a & Rod Assy. | | |
| | | | | | | |
| | | | | | | |
| | | | | | | |
| | | | | | | |
| | | | | | | |
| <u>~~~r</u> | | | | LUXE TC33D-3 C | | |
| | J=3 してL しい!!!!~# | ACT INACT | ОК ЫГ | こしえて ししつつわーつ い | | PAL |



Flywheel Damper Disk Starter

| | | | | 06A01 | | p2 | 8/2018 |
|----------|------------------------|-------|--------------|---|-------------------------|-------------|------------|
| YLINDER | BLOCK | | | | | | |
| REF FN | PART NUMBER | YR/SN | QTY DES | CRIPTION | | | |
| 2 | SBA064200015 | | 1 PLL | IG Cap, 015 mm | | | |
| 3 | SBA064200025 | | 1 PLU | IG Cap, 025 mm | | | |
| 4 | SBA064210040 | | 4 CAF | P Cap, 40mm | | | |
| 5 | SBA198466010 | | 2 PLL | IG Plug, Blank, 8.4mm | | | |
| 6 | SBA198466020 | | 3 PLU | IG Plug, Blank 10.4mm | | | |
| 7 | SBA198466030 | | 3 PLU | IG Plug, Blank, 6.5 x 7mm | | | |
| 8 | SBA165296131 | | 1 SH/ | AFT Idler Gear, Includes Sha | aft SBA140 ² | 196072 | |
| 91 | SBA198517190 | | 1 BUS | SHING Bushing, Standard, 1 | C25,TC25 | D,TC29,TC | C29D |
| 92 | SBA198517194 | | 1 BUS TC2 | SHING Bushing, U.S., .010" 25,TC25D,TC29,TC29D | or 0.25mm, | | |
| 92 | SBA198517197 | | 1 DRI TC2 | VE BUSHING Bushing, U.S 25,TC25D,TC29,TC29D | ., .010" or 0 | .50mm, | |
| 91 | SBA198517220 | | 1 BUS | SHING Bushing, Standard, T | -C33,TC33[|) | |
| 92 | SBA198517224 | | 1 BUS | SHING Bushing, U.S., .010" | or 0.25mm, | TC33,TC | 33D |
| 92 | SBA198517227 | | 1 BUS | SHING Bushing, U.S., .020" | or 0.50mm, | TC33,TC | 33D |
| 10 | SBA040106203 | | 1 BAL #62 | L BEARING 17mm ID x 40n 03 | 11 OD x 12 | mm W Be | aring, Bal |
| 11 | SBA064100045 | | 1 PLU | IG Plug, Expansion | | | |
| 12 | SBA042309013 | | 1 BEA | ARING ASSY Bearing | | | |
| 13 | SBA030500612 | | 2 DO | WEL DOWEL, Pin | | | |
| 14 | SBA030500616 | | 2 DO | NEL M6 x 16 DOWEL, , Pin | M6 x 16 | | |
| 15 | SBA030501025 | | 2 BAL | L STUD M10 x 25 L BALL P | IN DOWEL | , , Pin M10 |) x 25 L |
| 16 | SBA030309005 | | 2 PIN | Pin, Spring | | | |
| 17 | SBA012110820 | | 2 STL | JD STUD, Bolt | | | |
| 18 | SBA012110635 | | | JD STUD | | | |
| 19 | SBA012110660 | | 1 STL | JD STUD, Bolt | | | |
| 1) Inclu | uded in Long Block | | | | | | |
| 2) Not | Included in Long Block | | | | | | |

TC29D-3 CYL COMPACT TRACTOR DELUXE TC33D-3 CYL COMPACT TRACTOR DELUXE



Flywheel Damper Disk Starter Thanks very much for your reading, Want to get more information, Please click here, Then get the complete manual



NOTE:

If there is no response to click on the link above, please download the PDF document first, and then click on it.

Have any questions please write to me: admin@servicemanualperfect.com